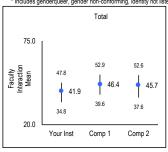
2019 Your First College Year Survey CIRP Construct Mean Report Faculty Interaction: Contact and Communication First-time, Full-time Freshmen

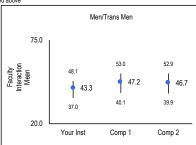
Faculty Interaction: Contact and Communication measures the amount and type of contact students have with faculty that is appropriate for the first year of college, as well as satisfaction with these

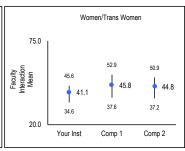
	Total			Men/Trans Men			Women/Trans Women			Genderqueer *		
University of California-San Diego	Your Inst	Comp 1	Comp 2	Your Inst	Comp 1	Comp 2	Your Inst	Comp 1	Comp 2	Your Inst	Comp 1	Comp 2
Total (n)	703	1,472	1,287	240	570	510	441	855	729	22	47	48
Mean	41.9	46.4	45.7	43.3	47.2	46.7	41.1	45.8	44.8	40.7	46.8	48.2
Standard deviation	8.72	9.75	9.76	9.37	9.71	9.44	8.27	9.68	9.72	8.22	10.91	12.11
Significance	-	***	***	-	***	***	-	***	***	-	*	**
Effect size	L .	-0.47	-0.39		-0.40	-0.35		-0.49	-0.38	<u> </u>	-0.56	-0.63
25th percentile	34.8	39.6	37.6	37.0	40.1	39.9	34.6	37.6	37.2	32.1	39.6	39.6
75th percentile	47.8	52.9	52.6	48.1	53.0	52.9	45.6	52.9	50.9	48.0	53.1	55.7

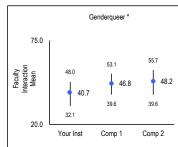
Note: Significance * p<.05, ** p<.01, *** p<.001

* Includes genderqueer, gender non-conforming, identity not listed above









Survey items and estimation "weights":

Since entering this college, how often have you:

* Communicated regularly with your professors (2.49)

* Asked a professor for advice after class (1.64)

Please rate your satisfaction with this institution on each of the aspects of college listed below

* Amount of contact with faculty (1.26)

Since entering this college, how often have you interacted with the following people (e.g., by phone, e-mail, Instant messenger, or in person):

*Faculty during office hours (1.25)

*Faculty outside of class or office hours (1.20)