University of California-San Diego College Senior Survey 2023 Results

Graduating Seniors

University of California-San Diego N=594

Public Universities N=1,616

THE COLLEGE EXPERIENCE

Results from the College Senior Survey (CSS) connect academic, civic, and diversity outcomes with college experiences to examine the college impact. The CSS covers:

- Academic outcomes and experiences
- Co-curricular outcomes and experiences
- Diversity
- Future plans
- Satisfaction
- COVID-19 pandemic

Table of Contents

Demographics

Gender Identity and Sexual Orientation

Race/Ethnicity

Major

Finances

Academic Outcomes and Experiences

Habits of Mind

Pluralistic Orientation

Academic Self-Concept

Faculty Interaction: Mentorship

General Interpersonal Validation

Academic Outcomes

Academic Enhancement Experiences

Co-Curricular Outcomes and Experiences

Social Agency

Civic Engagement

Civic Awareness

Leadership

Health and Wellness

Diversity

Positive Cross-Racial Interaction

Negative Cross-Racial Interaction

Sense of Belonging

Diversity Outcomes

Campus Climate and Diversity

Satisfaction With Diversity

Future Plans

Graduate/Professional School

Employment

Probable Career/Occupation

Career Considerations

Satisfaction

Overall Satisfaction

Satisfaction With Coursework

Satisfaction With Services and Community

Alumni Engagement

COVID-19 Pandemic

Agreement With Institutional Response



A Note About CIRP Constructs

The CIRP constructs illustrate important information from the CSS about your students.

Constructs

Constructs statistically aggregate questions from CIRP surveys that tap into key features of the college experience. These student traits and institutional practices contribute to learning and development in college.

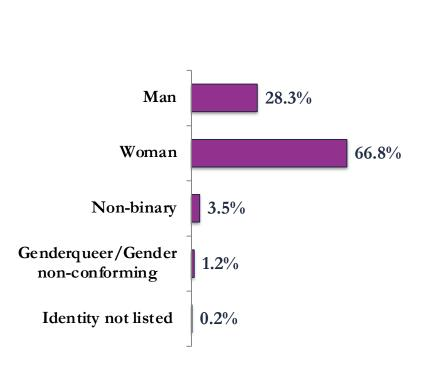
Longitudinal Constructs

Constructs that are included on both the CIRP Freshman Survey (TFS) and College Senior Survey (CSS) measure change over time for students who took both surveys.

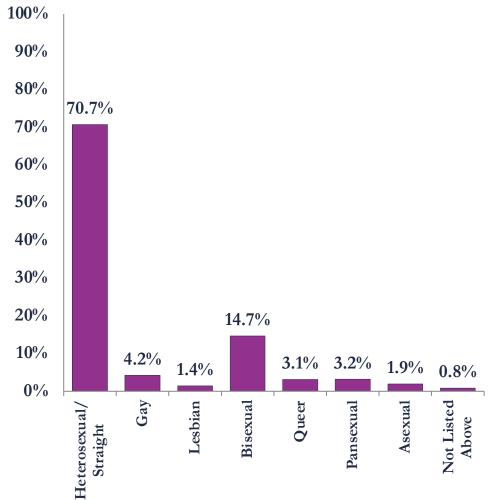


Demographics





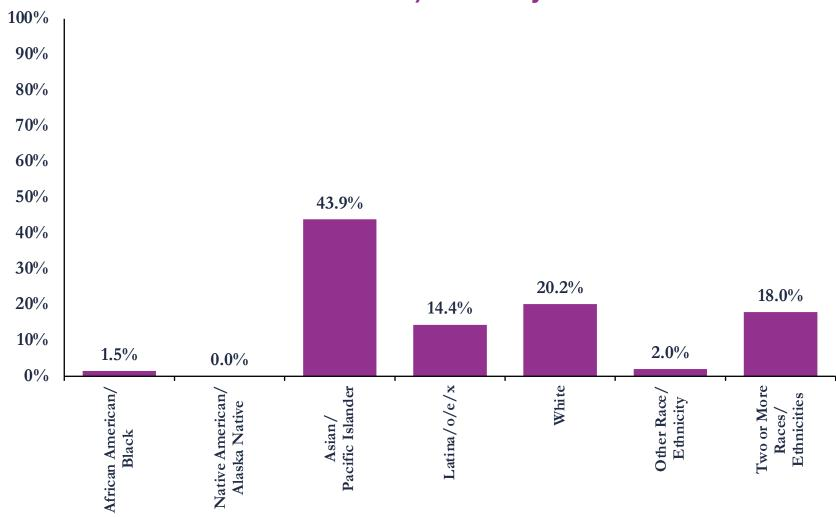
Sexual Orientation





Demographics

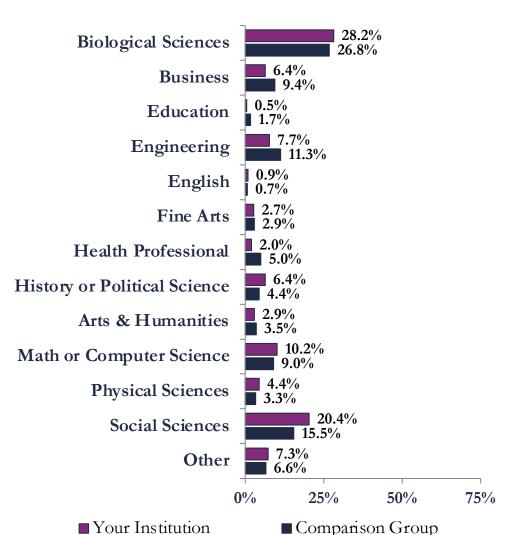




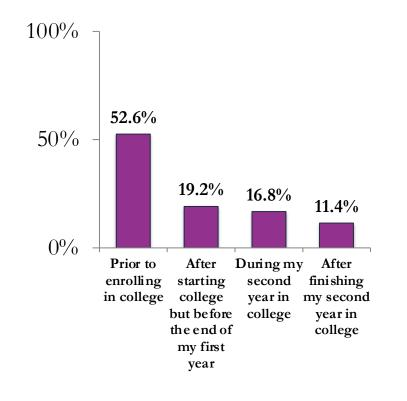
2023 College Senior Survey- UC San Diego Institutional Research

Demographics

Primary Major (Aggregated)



When did you decide to pursue your current academic major?



2023 College Senior Survey- UC San Diego Institutional Research

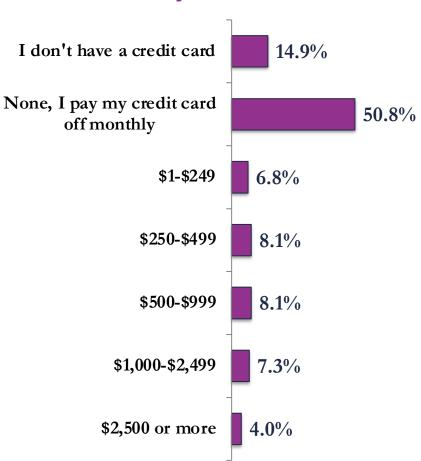


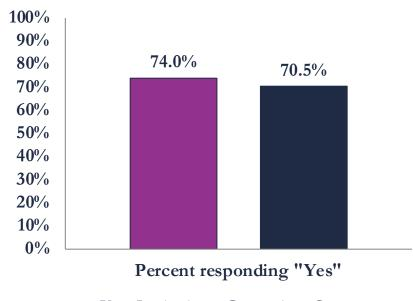
Demographics

Finances

Borrowed money to help pay for college

Monthly Credit Card Debt





■ Your Institution ■ Comparison Group

Median Amount Borrowed

Your Institution	\$15,000
Comparison Group	\$20,000



Academic Outcomes and Experiences

Students develop skills, knowledge, and abilities through their experiences both in and out of the classroom.

Habits of Mind

Habits of Mind is a unified measure of the behaviors and traits associated with academic success. These learning behaviors are seen as the foundation for lifelong learning.



Construct Items

- Seek solutions to problems and explain them to others
- Support your opinions with a logical argument
- Look up scientific research articles and resources
- Accept mistakes as part of the learning process
- Explore topics on your own, even though it was not required for a class



Pluralistic Orientation

Pluralistic Orientation is a unified measure of skills and dispositions appropriate for living and working in a diverse society.



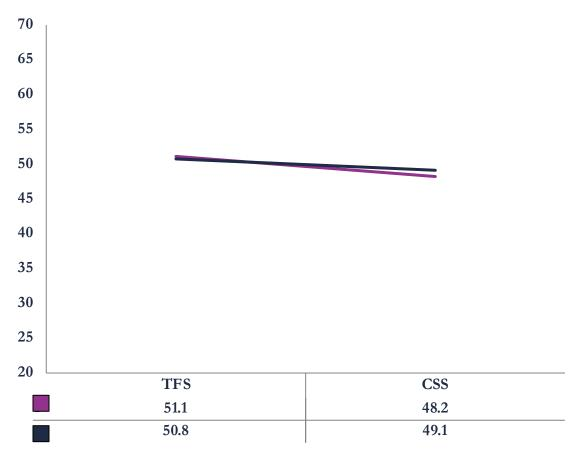
- Ability to see the world from someone else's perspective
- Tolerance of others with different beliefs
- Openness to having my own views challenged
- Ability to discuss and negotiate controversial issues
- Ability to work cooperatively with diverse people

^{*} Includes non-binary, genderqueer, gender non-conforming, identity not listed above



Academic Self-Concept

Self-awareness and confidence in academic environments help students learn by encouraging their intellectual inquiry. *Academic Self-Concept* is a unified measure of students' beliefs about their abilities and confidence in academic environments.

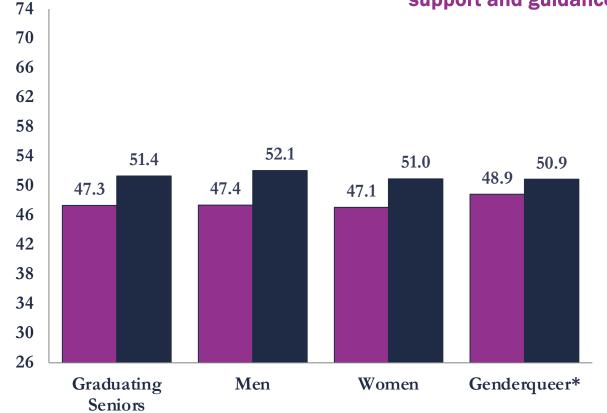


Construct Items

- Self-rated: Academic ability
- Self-rated: Self-confidence (intellectual)
- Self-rated: Drive to achieve
- Self-rated: Mathematical ability

Faculty Interaction: Mentorship

Faculty Interaction: Mentorship measures the extent to which students and faculty have mentoring relationships that foster both academic and personal support and guidance.



- Encouragement to pursue graduate/professional study
- An opportunity to work on a research project
- Advice and guidance about your educational program
- Emotional support and encouragement
- A letter of recommendation
- Help to improve your study skills
- Feedback on your academic work (outside of grades)
- Encouragement to discuss coursework outside of class
- Help in achieving your professional goals

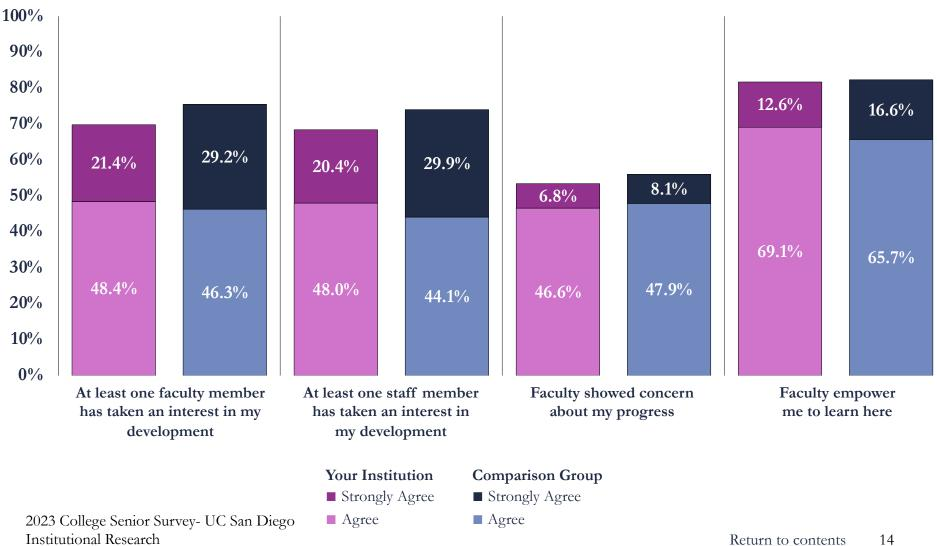
[■] Your Institution ■ Comparison Group

^{*} Includes non-binary, genderqueer, gender non-conforming, identity not listed above



General Interpersonal Validation

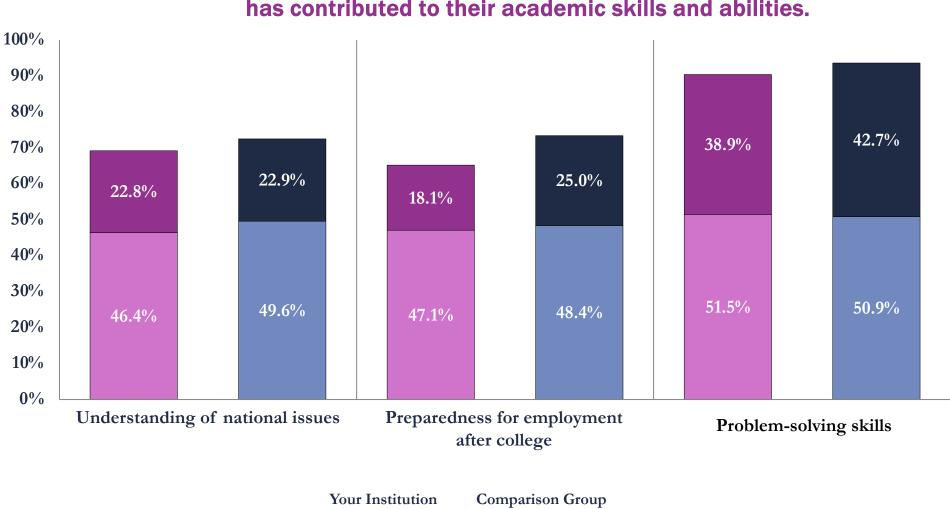
These items measure the extent to which students believe faculty and staff provide attention to their development.





Academic Outcomes

These items illustrate the extent to which students agree that this institution has contributed to their academic skills and abilities.



■ Strongly Agree

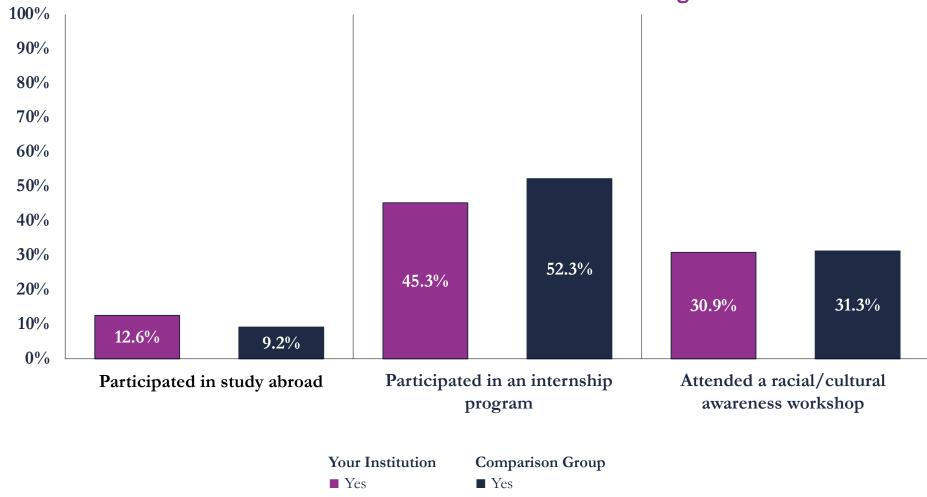
Agree

■ Strongly Agree

Agree

Academic Enhancement Experiences

Opportunities to apply learning inside and outside the classroom augment students' academic involvement, allowing them to make meaningful intellectual connections and communicate their knowledge to others.





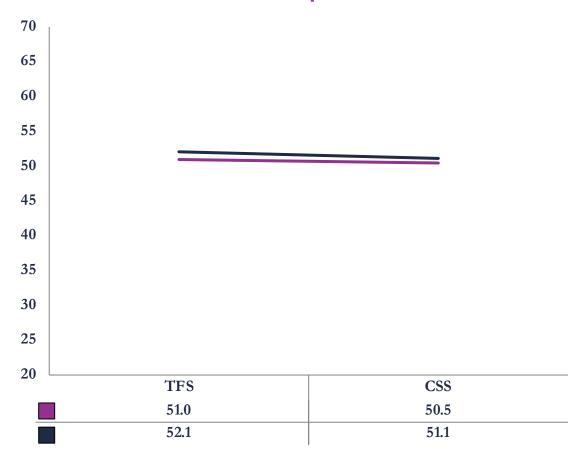
Co-Curricular Outcomes and Experiences

Co-curricular experiences provide opportunities for students to grow intellectually, interpersonally, and emotionally.



Social Agency

Activities and beliefs equip and empower students to create a world that is equitable, just, democratic, and sustainable. Social Agency measures the extent to which students value political and social involvement as personal goals.



Construct Items

- Participating in a community action program
- Helping to promote racial understanding
- Becoming a community leader
- Keeping up to date with political affairs
- Influencing social values
- Helping others who are in difficulty



Civic Engagement

Engaged citizens are a critical element in the functioning of our democratic society.

Civic Engagement measures the extent to which students are motivated and involved in civic, electoral, and political activities.



Construct Items

- Demonstrated for a cause (e.g., boycott, rally, protest)
- Worked on a local, state, or national political campaign
- Helped raise money for a cause or campaign
- Publicly communicated your opinion about a cause (e.g., blog, email, petition)
- Influencing social values
- Keeping up to date with political affairs

^{*} Includes non-binary, genderqueer, gender non-conforming, identity not listed above



Civic Awareness

The ability to evaluate, question, and develop solutions affecting local and global communities is an important skill. *Civic Awareness* measures students' views on the institutional contribution to their understanding of the issues facing their community, nation, and the world.



Construct Items

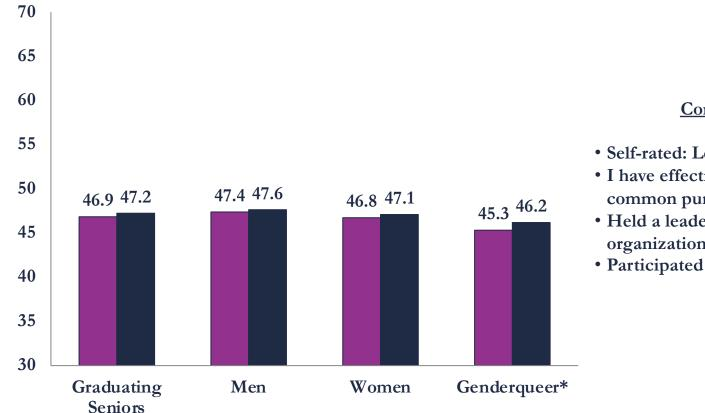
- Understanding of national issues
- Understanding of global issues
- Understanding of the problems facing my community

^{*} Includes non-binary, genderqueer, gender non-conforming, identity not listed above



Leadership

Leadership measures students' beliefs about their leadership development, capability, and their experiences as a leader.



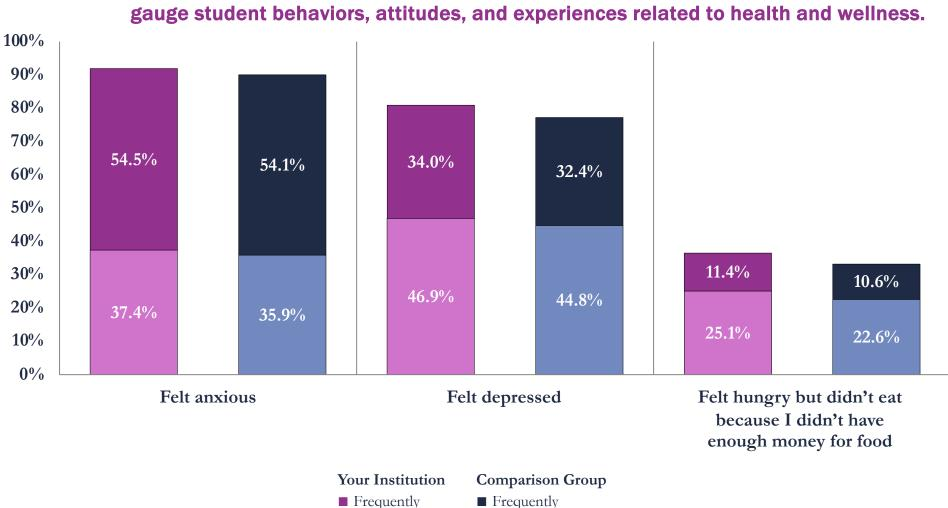
- Self-rated: Leadership ability
- I have effectively led a group to a common purpose
- Held a leadership position in an organization
- Participated in leadership training

[■] Your Institution ■ Comparison Group

^{*} Includes non-binary, genderqueer, gender non-conforming, identity not listed above

Health and Wellness

Students' physical and emotional well-being can affect many important aspects of the student experience, including academic performance and persistence. These items gauge student behaviors, attitudes, and experiences related to health and wellness.

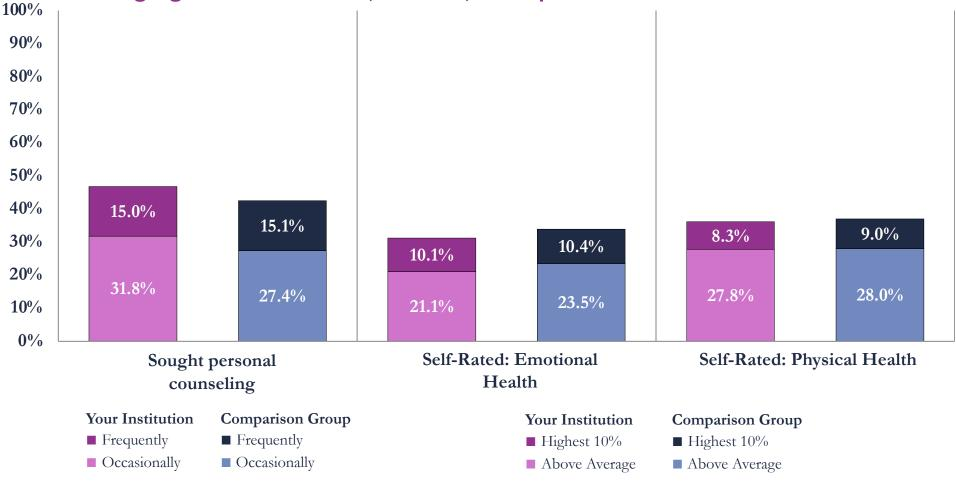


Occasionally

Occasionally

Health and Wellness

Students' physical and emotional well-being can affect many important aspects of the student experience, including academic performance and persistence. These items gauge student behaviors, attitudes, and experiences related to health and wellness.





Diversity

The social and psychological climate on campus can impact students' ability to benefit from their educational environment and their academic success.



Positive Cross-Racial Interaction

Contact with diverse peers allows students to gain valuable insights about themselves and others. *Positive Cross-Racial Interaction* is a unified measure of students' level of positive interaction with diverse peers.



- Shared personal feelings and problems
- Had meaningful and honest discussions about race/ethnic relations outside of class
- Socialized or partied
- Studied or prepared for class
- Dined or shared a meal
- Had intellectual discussions outside of class

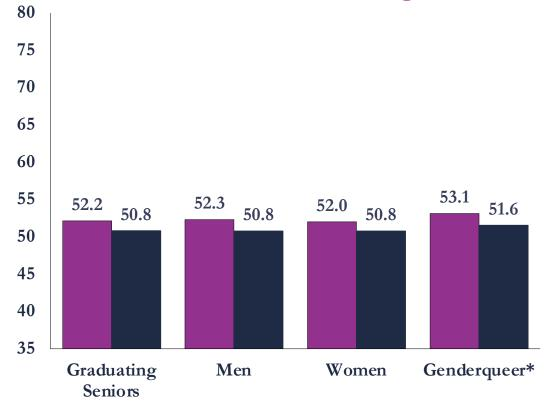
[■] Your Institution ■ Comparison Group

^{*} Includes non-binary, genderqueer, gender non-conforming, identity not listed above



Negative Cross-Racial Interaction

Contact with diverse peers allows students to gain valuable insights about themselves and others. *Negative Cross-Racial Interaction* is a unified measure of students' level of negative interaction with diverse peers.



- Had guarded, cautious interactions
- Had tense, somewhat hostile interactions
- Felt insulted or threatened because of your race/ethnicity
- Felt ignored or invisible because of your race/ethnicity

[■] Your Institution ■ Comparison Group

^{*} Includes non-binary, genderqueer, gender non-conforming, identity not listed above



Sense of Belonging

The campus community is a powerful source of influence on students' development. Sense of Belonging measures the extent to which students feel a sense of academic and social integration on campus.



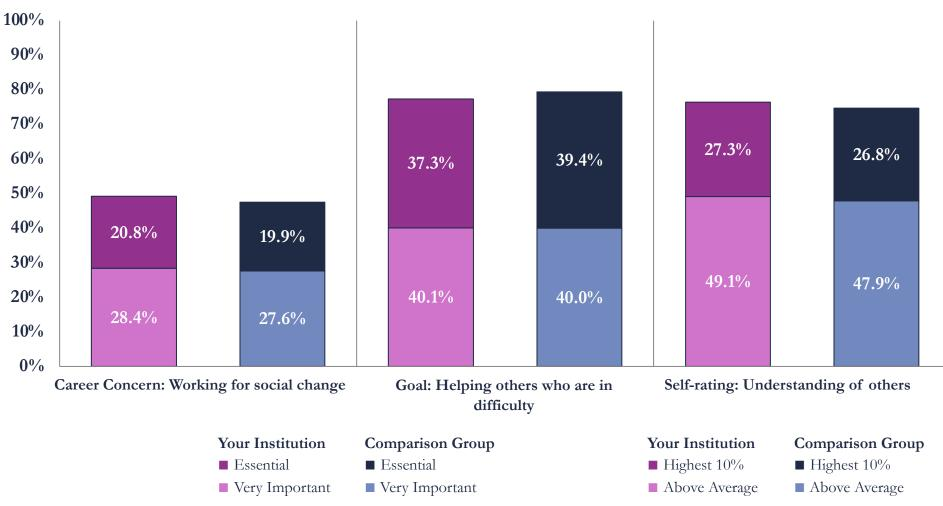
- I feel I am a member of this college
- I feel a sense of belonging to this campus
- I will give this college money as an alum
- If asked, I would recommend this college to others

[■] Your Institution ■ Comparison Group

^{*} Includes non-binary, genderqueer, gender non-conforming, identity not listed above

Diversity Outcomes

Contact with diverse students, faculty, and ideas allows students to gain valuable insights about themselves and others.



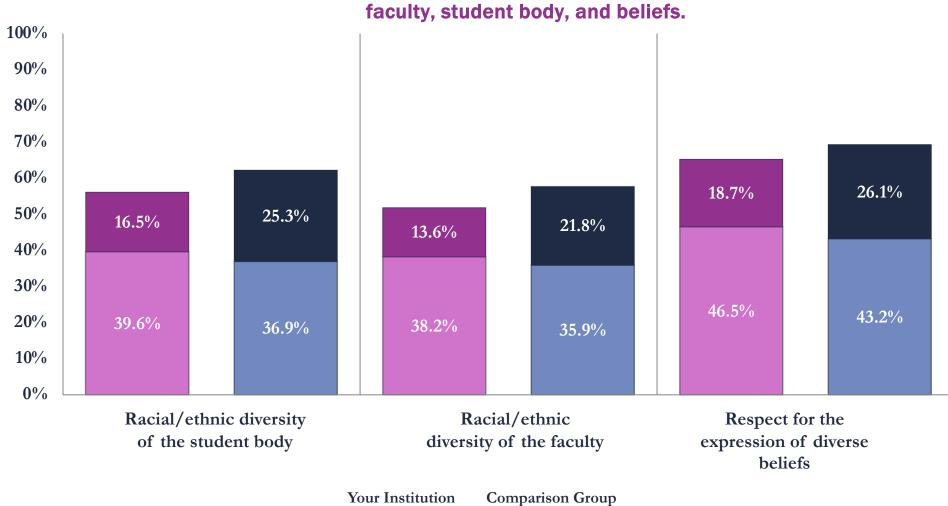
Campus Climate and Diversity

A diverse and inclusive campus environment strengthens students' learning experiences and prepares them to participate in an increasingly diverse society.



Satisfaction With Diversity

A diverse campus – including students, faculty, and ideas – has a powerful impact on the student experience. These items gauge students' satisfaction with the diversity of faculty, student body, and beliefs.



■ Very Satisfied

Satisfied

■ Very Satisfied

Satisfied



Future Plans

This section describes students' degree aspirations and career plans.



Future Plans: Graduate/ Professional School

Planned Activity Fall 2023	Your Institution	Comparison Group
Attend graduate/professional school full-time	28.4%	30.8%
Attend graduate/professional school part-time	6.7%	9.5%
Current State of Educational Plans		
Accepted and will be attending in fall	20.3%	19.8%
Accepted and deferred admission until a later date	0.5%	1.0%
Placed on waiting list, no acceptances	1.4%	1.1%
Still awaiting responses, no acceptances	3.8%	4.9%
Will be applying this coming fall	18.3%	18.3%
Not applying this fall, but might apply at a future date	42.2%	38.2%
No plans to apply to school now or in the future	13.5%	16.6%



Future Plans: Employment

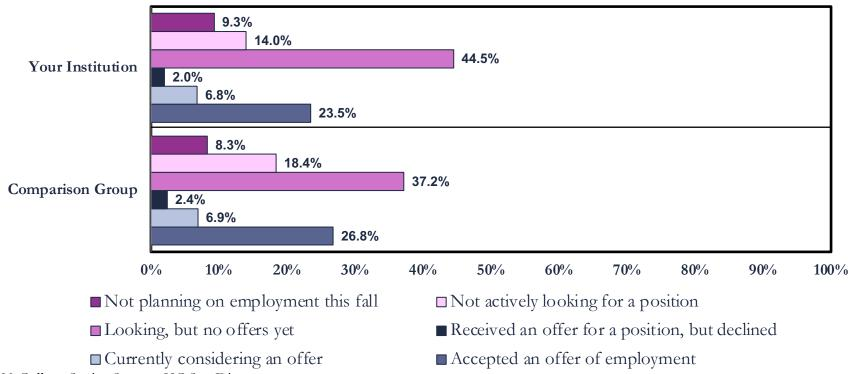
Planned Activity Fall 2023

Working full-time

Working part-time

Your	Comp
<u>Inst</u>	<u>Group</u>
68.0%	70.0%
42.0%	36.2%

Current state of employment plans



2023 College Senior Survey- UC San Diego Institutional Research



Future Plans: Probable Career/Occupation

Your	Comp
<u>Inst</u>	<u>Group</u>
2.9%	3.3%
11.1%	11.5%
0.9%	0.4%
0.0%	0.0%
6.9%	5.8%
1.8%	1.5%
10.6%	12.4%
6.9%	10.1%
11.3%	9.2%
0.7%	0.9%
	Inst 2.9% 11.1% 0.9% 0.0% 6.9% 1.8% 10.6% 6.9% 11.3%

Career/Occupation	Your
Career/ Occupation	<u>Inst</u>
Health professional	11.9%
Homemaker (full-time)	0.0%
Lawyer	3.5%
Military (career)	0.4%
Nurse	1.6%
Research Scientist	9.9%
Social/Welfare/Rec Worker	2.0%
Skilled worker	0.2%
Other choice	12.0%
Undecided	5.3%

Comp

Group

11.2%

0.0%

3.1%

0.5%

2.6%

8.6%

2.9%

0.1%

11.5%

4.3%



Future Plans: Career Considerations

When thinking about your career path after college, how important are the following considerations:

(Percentages responding "Essential" or "Very Important" responses)

	Your Institution	Comparison Group
Work/life balance	89.4%	90.8%
Stable, secure future	89.0%	93.0%
Availability of jobs	77.9%	83.4%
Ability to pay off debt	69.9%	74.1%
Leadership potential	55.2%	58.2%
Expression of personal values	64.6%	63.9%
Creativity and initiative	58.6%	57.3%
High income potential	73.3%	77.6%
Working for social change	49.2%	47.5%
Social recognition or status	30.9%	30.1%
Connection to college major	52.2%	58.1%

2023 College

Institutional Research Return to contents 35



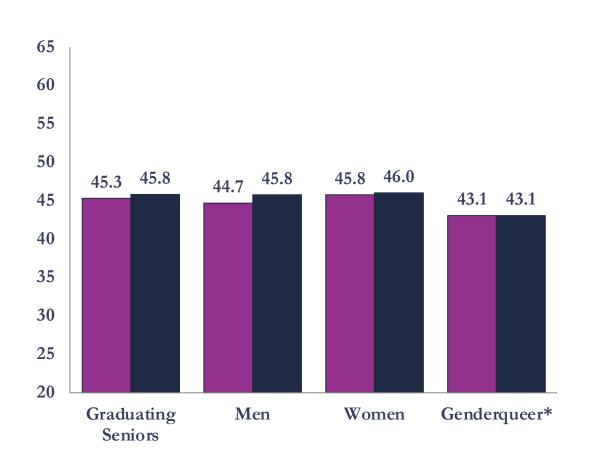
Satisfaction

Understanding how students perceive their college experience identifies areas that are working well and sheds light on those that need improvement.



Overall Satisfaction

Overall Satisfaction measures students' satisfaction with the college experience.



- Overall quality of instruction
- Overall college experience
- If you could make your college choice over, would you still choose to enroll at your current college

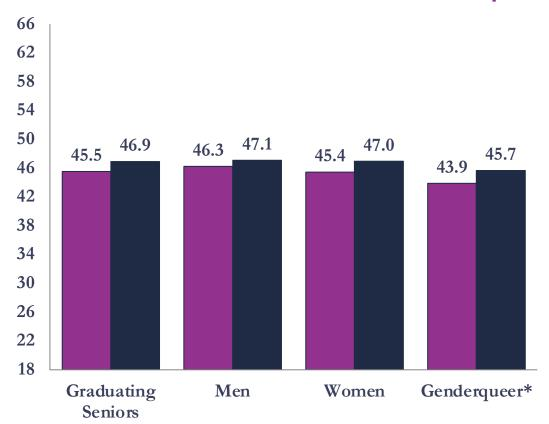
[■] Your Institution ■ Comparison Group

^{*} Includes non-binary, genderqueer, gender non-conforming, identity not listed above



Satisfaction With Coursework

Satisfaction with Coursework measures the extent to which students see their coursework as relevant, useful, and applicable to their academic success and future plans.



- Relevance of coursework to career plans
- Relevance of coursework to everyday life
- Courses in your major field
- General education or core curriculum courses

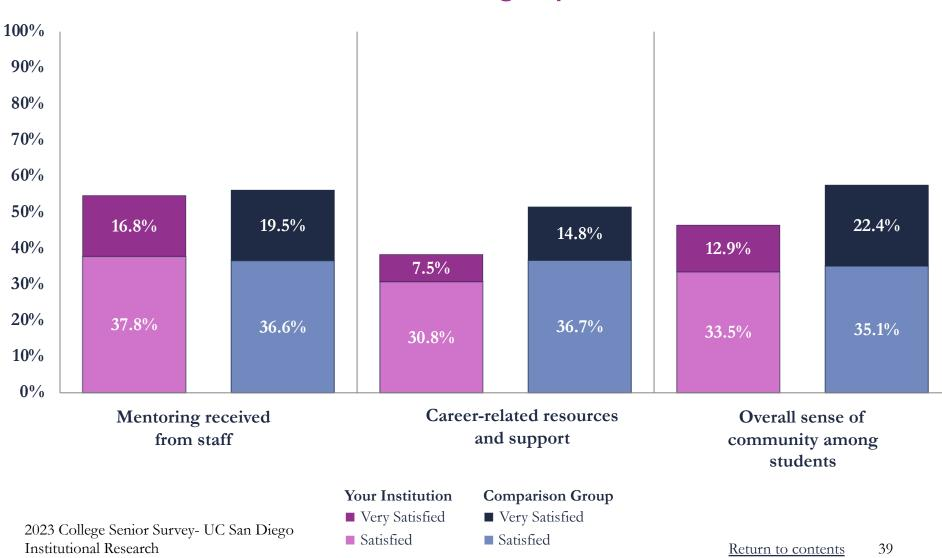
[■] Your Institution ■ Comparison Group

^{*} Includes non-binary, genderqueer, gender non-conforming, identity not listed above

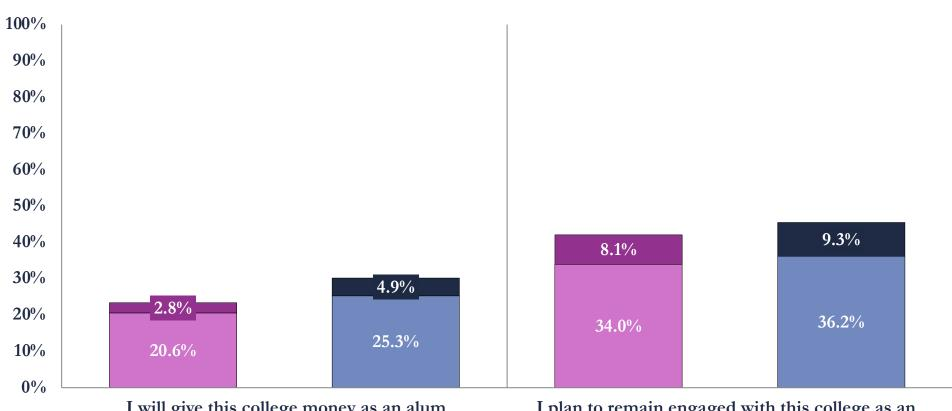


Satisfaction With Services and Community

The support students receive and their community are critical to shaping their college experience.



Alumni Engagement



I will give this college money as an alum

I plan to remain engaged with this college as an alum (e.g., campus events, fundraising, admissions)



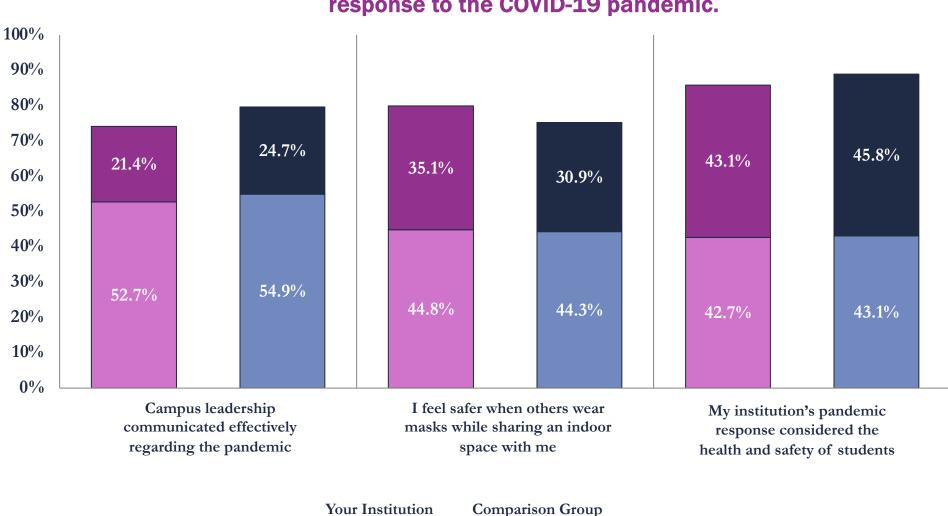


COVID-19 Pandemic

Understanding how both colleges and students have responded to the COVID-19 pandemic is essential to having a more complete picture of these seniors' college experience.

Agreement With Institutional Response

These items gauge the extent to which students agree with their institution's response to the COVID-19 pandemic.



■ Strongly Agree

■ Agree Somewhat

■ Strongly Agree

■ Agree Somewhat



The more you get to know your students, the better you can understand their needs.

For more information about HERI/CIRP Surveys

The Freshman Survey
Your First College Year Survey
Diverse Learning Environments Survey
College Senior Survey
Staff Climate Survey
The Faculty Survey

Please contact: heri@ucla.edu (310) 825-1925 www.heri.ucla.edu